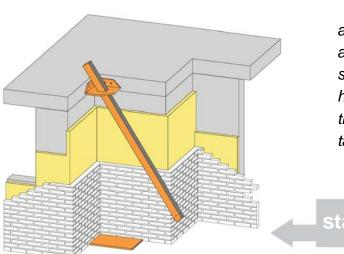


stage masonry



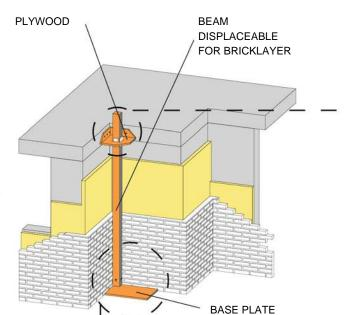
after the two wedges at the top and the screws at the bottom have been removed the beam can be taken away

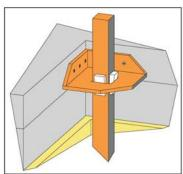
stage

pointing

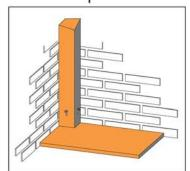
Easypointer

INSTRUCTION: SINGLE BEAM





plywood plate with opening for a beam which can be placed and removed to pointer the inner corner.



below the beam is fixed with screws on a base plate so it can be easily removed and put back by the bricklayer.

